A GUIDE FOR JUNIOR FISHERS IN WESTERN AUSTRALIA





CEPTIE GOP GOUP CECETY Place take ages of the fish way actob Release undersize and unwanted

Please take care of the fish you catch. Release undersize and unwanted fish quickly and carefully back into the water.

MEASURING FISH

Touch fish only with wet hands or a wet rag to avoid damaging the scales or the fish's protective slime coating. Gently lay the fish on a smooth, wet surface or foam rubber landing pad and measure the length from its nose to the tip of its tail. Fish rulers and brochures on fish size and bag limits are available free of charge from your nearest Department of Fisheries office.

 Treating the fish gently and not damaging or removing its protective coating will improve its chances of survival after being released back into the water.

• Gently remove hooks with long-nosed pliers or a hook extractor.

- If the hook is stuck in the fish's gills or deep in its gut, cut the line 20 to 30 cm from the hook and let the fish go. Cutting the line close to the fish's mouth could interfere with the fish's ability to feed. The hook will rust and fall out and the fish will be able to grow to be caught again when bigger.
- Use a knotless landing net and not a gaff, so you can put the little ones back!

KEEPING YOUR CATCH

All fish that are not going to be released should be killed humanely and quickly. The best way to do this is by 'iki jimi' – spiking the fish in the brain with a sharp instrument just behind the eye. The fish will convulse, flare its mouth and gills, then suddenly relax. Another quick and humane method is to cut the fish's throat and bend the head back to sever the spine. This approach is better for smaller fish, such as herring and whiting.

Gently place kept fish in an ice slurry (two-parts ice to one-part sea water) in an esky. If you don't have an esky keep the fish in a wet hessian, openweave or cotton bag in the shade. Please refer to the Department of Fisheries' Catch Care brochure or website for further information.

Remember!
You only need
enough for a feed.

Remember
to release ALL
undersize pish so they
can grow to become part
of the breeding stock and
Produce more fish
for the puture!



LIAVING THE RIGHT GEAR WILL IMPROVE YOUR GHANGES OF LANDING YOUR GATGH AND SUCCESSFULLY RELEASING LINDERSIZE OR EXCESS FISH FOR NEXT TIME.

HEREGA GHEGRUIST FOR YOUR THAN LEROXY



- Hooks 'n' stuff always have an assortment of hooks, swivels, sinkers
- Hooks barbless hooks, circle hooks and long-shanked hooks are easier to remove from a fish's mouth and reduce injury to the fish. Treble hooks are not recommended. They cause a lot of damage to a fish's mouth and reduce the chance of undersize fish surviving when returned to the water. Buy barbless hooks from tackle shops or modify any barbed hooks you may have by crimping them with a pair of pliers, crushing the barb.
 - ☐ Fishing line 6-8 kg breaking strain or less is suitable for most types of
 - Long-nose pliers help to remove hooks from the fish's mouth with as little damage as possible. They do a similar job to a hook extractor (available from
 - Whre cutters important for safety as they can be used to cut the barbs off
 - Nail cutters or scissors an easy way to cut fishing line. hooks when necessary.
 - Knife with cover for cutting up bait. The cover helps keep the blade sharp and helps protect you from accidental injury.
 - Cutting board provides an even surface to cut your bait on. Cutting bait on hard surfaces such as rocks or concrete will make your knife blunt and damage
 - 1 Hook sharpener handy to sharpen hooks which have become blunt through use.
 - Brochures make sure you have the appropriate regional Recreational Fishing Guide from the Department of Fisheries and your fish ruler so you know size and bag limits for your catch.






Sied up in Knotal

TOP REASONS TO TIE GREAT KNOTS!

- Makes sure the fish stays on the end of your line.
 - Saves you money you won't be losing your fishing gear in the water.
 - Saves the environment fishing line can be harmful to birds, fish, dolphins and seals.

LOCKED HALF-BLOOD KNOT

The locked half-blood knot is a simple knot to learn and can be used for most of your fishing needs. Follow the simple diagram and have a go!



UNI KNOT OR HANGMAN'S KNOT

More experienced knot tiers may like to try the uni knot or hangman's knot.

STEP 1

STEP 2

STEP 3

STEP 4

KNOT-TYING TIPS

- Practise using a rope or light cord until you perfect your knottying skills.
- Knots should be tied slowly and steadily and then eased tight.
- Always wet the knot on the fishing line before pulling it together.
- 7 Rinse your line in fresh water after every fishing trip.

Responsible Stale Stale

In Western Australia, fishers may use no more than three hooks or gangs of hooks per line.



Shore-based fishers may use no more than two rods or handlines or one of each at the same time.

PERSONAL SAFETY

It is important to look after yourself as well as your equipment when you go fishing.

Take the following tips - they'll help make your trip a lot more fun!



- ✓ Avoid being out between 10 am and 3 pm to reduce the risk of sunburn and skin cancer. A long-sleeved shirt and long pants will protect you from the sun's harmful rays.
- ✓ Use a good sunscreen and remember to reapply it as directed on the container.
- ✓ Always wear shoes (preferably enclosed, like runners) to protect your feet.
- ✓ Wear a hat (a broad-brimmed hat or legionnaire-style cap is best) and sunglasses.
- ✓ Take some water and a snack to eat.
- Always fish with a friend, and tell someone where you are going fishing and what time to expect you home.
- ✓ Check the weather forecast and watch out for unexpected changes.
- $m{arphi}$ thave a plan for what you would do in case of an emergency.

SLIP SLIP!

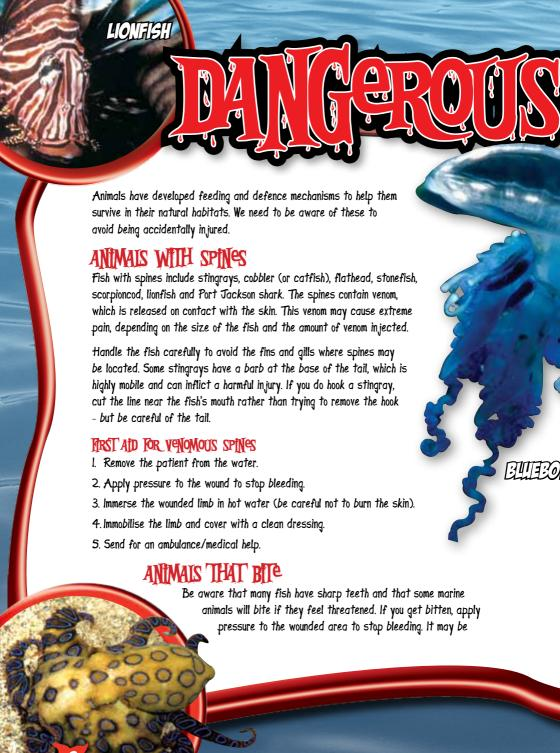


- It is important that you know how to swim before you fish from rocks.
 - Always fish with a friend.
 - It is easy to get washed in so avoid wet rocks, narrow ledges, rocks that slope towards the water, and steep and slippery surfaces.
- Look carefully at your fishing spot. Watch it for IS minutes and if the rocks you were thinking of fishing from get covered with water spray, choose another place!
- Have a flotation device on hand that can be thrown to someone in trouble in the water. Even a capped, empty two-litre soft drink bottle can be used in an emergency.
 - Never turn your back on the sea and be aware of what's happening around you - conditions can change unexpectedly with the tide.

Remember, don't take unnecessary risks - your life is worth more than a fish or snagged tackle!

CARING FOR YOUR ENVIRONMENT

- When walking through sand dunes or river vegetation always use the paths provided.
- Always put your rubbish in the bin.
- Plastic bait bags floating in the water can be deadly to marine animals, which mistake them for jellyfish and eat them.
- Discarded fishing line can get tangled around seabirds' legs or other marine life.
 - When fishing by boat, drop your anchor in clear sand patches to avoid damaging the seagrass and reefs.
 - Do not feed marine life such as dolphins, seals and seabirds because they may start to rely on us for food and this will interfere with their natural behaviour.



BLUE-RINGED OCTOPUS



necessary to seek medical aid. Some animals can be potentially deadly to humans, including the cone shell, blue-ringed octopus and sea snakes. Leave them well alone.

ANIMAIS THAT STING

Tellyfish are the most common stinger encountered at the beach. Corals and anemones also have stinging cells, which can inflict a painful sting to humans.

For jellyfish stings where there is minimal pain, apply a cold compress. Vinegar is not appropriate for some species, particularly the bluebottle (Portuguese man-o-war).

Do not put water on any jellyfish sting, as it could set off undischarged stings.

If stung by a box jellyfish, remove the patient from the sea, being careful to avoid contact with further tentacles. Flood the stung area with vinegar to neutralise stinging cells, and seek urgent medical aid.

ANTIMAIS THAT ARE POISONOUS TO EAT

Puffer fish, including northwest blowfish,
toadfish and porcupine fish - including the
common "blowie" - are poisonous to eat. They
contain a strong toxin which attacks the nervous
system, resulting in paralysis and the inability
to see, swallow or speak. However, the victim may
remain conscious! Seek URGENT medical aid. Expired air
resuscitation (EAR) may be necessary.

STINGRAY

WANTED ELECTION ALIVE: ELECTIO



POTATO COD In Western Australia, fish are protected by fishing rules and regulations, including bag and size limits, to ensure there will be fish for the future. The exceptions are bait fish (pilchards, scaly mackerel, whitebait, anchovies and hardyheads) and feral freshwater species like carp, tilapia, goldfish and redfin perch.

For bag and size limit information go to www.fish.wa.gov.au or pick up a regional Recreational Fishing Guide at your nearest Department of Fisheries' office.

Some fish are totally protected because they are low in number, are under threat from overfishing or are highly valued by the marine tourism industry. If caught, they must be returned immediately to the water.

WANTED ALIVE!



Wanted Alive!



leafy sea Dracon want aliv

> HUMPS WAS

) SHHH

WANTED



- o Potato cod (Epinephelus tukula)
- o Humphead maori wrasse (Cheilinus undulatus)
- Leafy seadragon (Phycodurus eques)
- Whale shark (Rhiniodon typus)
- Great white shark (Carcharodon carcharias)
- Grey nurse shark (Carcharias taurus)
- Coral (Order Sceractinia)



WANTED

Whale Shark

ead Ri SSE WANTED ALIVE!



CORAL

SOMEPOPU



THOS

Other names: Choppers (small fish below one kg) and jumbos (more than 3 kg).

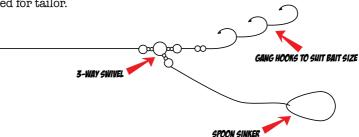
Scientific name: Pomatomus saltatrix.

Distribution: In WA, from Wilson Inlet to Coral Bay.

Habitat: Tailor generally live in rivers and estuaries in summer and move to the ocean in winter.

Recommended bait: Mulies, whitebait and sardines.

Recommended rigs: In sandy bottom conditions, use a Paternoster rig – the sinker is tied to the end of the line and a separate line with a gang of hooks is attached above the sinker (see below). When casting over reef use a bait-casting rig – the gang (hooks) is simply attached to a 600 mm trace and swivel. Popper lures and metal spinners can also be used for tailor.



CARSPECIES

TENHINE

Other name: Silver bream.

Scientific name: Rhabdosargus sarba.

Distribution: Esperance to Shark Bay.

Habitat: Coastal marine and estuaries,

occasionally offshore reefs (to 35 metres deep).

Recommended bait: Squid, prawns and worms.

Recommended rig: Running sinker rig (see whiting).





Other names: Skippy and silver trevally.

Scientific name: Pseudocaranx dentex.


Distribution: Southern Australia to North West Cape in WA.

Habitat: Coastal waters, often enters estuaries.

Recommended bait: Whitebait and prawn.

Recommended rig: Running sinker rig (see whiting).

Fishing tips: Best targeted from February to May.



Other names: Tommy rough, ruffle and sea herring.

Scientific name: Arripis georgianus.

Distribution: Southern Australia to Shark Bay in WA.

Very common at Rottnest Island.

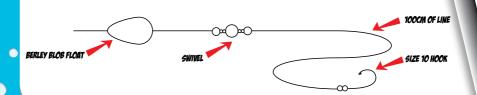
Habitat: Usually caught close to reefs along the coast or in estuaries.

Recommended bait: Whitebait, prawn, squid and maggots.

Recommended rig: Berley blob float rig - the berley blob allows the bait to float near the surface of the water while the berley attracts the fish to the bait. Other fish caught on this rig include garfish.

IMPORTANT!

The Australian herring looks similar to a juvenile Western Australian salmon. The difference is that the salmon has smaller eyes and lacks the black dots on the end of the caudal fin (tail).





Other names: Salmon, kahawai and salmon trout.

Scientific name: Arripis truttaceus

Distribution: Kalbarri in WA (rare north of Perth) to Victoria.

Habitat: Estuaries and coastal waters generally adjacent to rocky

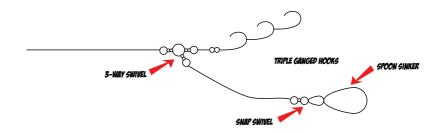
shorelines.


Recommended bait: Pilchard and whitebait.

Recommended rig: Bottom rig for beach fishing (see below), floating

rig for use around reefs, bait casting and popper lures.

Fishing tips: Best targeted from February to May.









YELLOWFIN WHITING



KING GEORGE WHITING

MHILLIG

Other names: There are 13 species of whiting in Australian waters, with various names!

Scientific name: Sillaginodes spp.

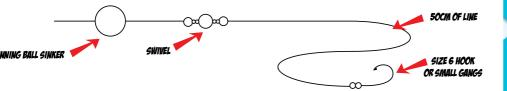
Important: How do you tell the difference between King George whiting (*Sillaginodes punctata*) and the other 12 species? The King George whiting has distinctive small brown spots on its sides.


Distribution: Southern Australia to Lancelin in WA.

Habitat: Coastal sandy bottoms or around offshore reefs and estuaries.

Recommended bait: Prawns, squid and mussels.

Recommended rig: Running sinker rig – the line is threaded through the sinker rather than being tied to it, enabling you to feel fish that are timid biters. Other fish also caught on this rig include skipjack trevally, bream, flathead and flounder.







Other name: Southern calamari


 $\textbf{Scientific name:} \ Sepioteuth is \ australis$

Distribution: South from Dampier, in WA.

Habitat: Inshore marine and estuarine areas, including seagrass beds and exposed sand.

Recommended rig: Squid jig (plastic prawn or metal 'mulie' spike – no bait is used).

Fishing tips: Cast jig and let it sink almost to the bottom. Wind in line with a jerking motion, pausing between each jerk. When you hook a squid, try to allow it to dispel its ink before bringing it ashore. The best time for squid fishing is early morning or evenings. Squid can be caught all year round but the peak time is from April to September.





BUISHINGS

Other names: Blue manna crab and sand crab.

Scientific name: Portunus pelagicus.

Distribution: From Augusta to Dampier, in WA.

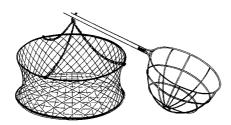
Habitat: Estuarine and inshore waters.

Recommended bait: Fish skeletons and scraps or meat and bone

scraps.

Recommended rig: Scoop nets or drop nets.

Fishing tips: Best fishing times are late afternoon, evening and early morning. Crabs can be caught all year round but peak between January and May. Estuaries are best targeted for crabs in late summer and autumn, and oceanic waters in winter and spring.





OFFIGIAL STUFF!

This publication is copyright (Department of Fisheries 2005). Apart from any use under the Copyright Act 1968 (Cwth), no part of this publication may be reproduced by any process, or any other exclusive right exercised, without the specific written permission of the Department of Fisheries.

FOR MORE INFORMATION ...

Contact the Department of Fisheries Head Office: Level 3, The Atrium 168 St Georges Tce, Perth 6000 Ph: (08) 9482 7333 Fax: (08) 9482 7389

OR CHECK OUT OUR AWESOME WEBSITE AT WWW.FISH.WA.GOV.AU





Department of Fisheries



ish for the future

RS034 August 2005